

TS-I HV 80

The Allstar for commercial and industry





FLEXIBILITY NOW AND IN THE FUTURE

Not only do our TS-I HV 80 storage systems offer easy modular configuration as they are purchased – you can also add further IPUs to increase output or another TS-I HV 80 battery cabinet at any time.



MAXIMUM SAFETY

Prismatic battery cells are incredibly durable, safe and powerful, particularly in comparison to round cells. TESVOLT uses Samsung SDI cells and offers a performance guarantee of 10 years on the battery modules.





LONG LIFESPAN

The lifespan of a battery has a huge impact on its economic efficiency. Our storage system features outstanding performance: all components are designed to last 8,000 cycles or offer a 30-year lifespan.



HIGH PERFORMANCE WITHOUT COMPROMISE

The TS-I HV 80 storage systems can store energy very quickly, and release it again just as quickly. With a continuous power rating of 1C, the storage system is optimised for professional use in commercial and industrial applications, and for ancillary services.

A POWERHOUSE For All purposes

Our battery storage system can be optimally adapted to suit every application.

The TESVOLT TS-I HV 80 is the first battery storage system with an integrated inverter and TESVOLT energy management system. Whether to increase self consumption, to cut peak loads, or for on-/off-grid use, the TESVOLT TS-I HV 80 is not only the perfect energy storage solution for every application but also provides sustainable local grid quality due to active filter technology. It is extremely robust and well suited to the hardest tasks. Thanks to high-quality battery cells from the automobile industry and innovative technologies, such as the Active Battery Optimizer, our TESVOLT TS-I HV 80 storage system is one of the most efficient and durable products on the market.

TESVOLT PCS BATTERY INVERTER AND TESVOLT ENERGY MANAGEMENT "TESVOLT ENERGY MANAGER"

TESVOLT TS-I HV 80 storage systems are fitted with an integrated 3-phase battery inverter (TESVOLT PCS). The TESVOLT PCS is available with up to four inverter modules (IPUs), can be upgraded at a later date and can be operated in parallel with up to five other cascaded TESVOLT PCS systems. In combination with the innovative TESVOLT energy management system (TESVOLT Energy Manager), TESVOLT TS-I HV 80 systems adapt perfectly to the requirements of trade and industry. TESVOLT Energy Manager offers not just the most diverse, combinable range of applications, it also enables comprehensive monitoring thorough the myTESWORLD portal, intelligent consumer control and improved quality of power supply. This flexibility increases the sustainability of your TESVOLT battery storage system and, thanks to multi-use application, its profitability as well.

BASIC FUNCTIONS – USE THE PORTAL FOR FREE*

	Applications	Project-based only (additional project costs)	
Self-consumption optimisat	ion Use more energy from renewable sources and minimise feed-in.		
Physical peak shaving	Shave consumption peaks and minimise demand rate costs.		
Off-grid	TESVOLT's solution for simple off-grid systems which solely consist of a photovoltaic installation and batteries.	х	
Back-up power	Storage system immediately takes over the power supply in the event of a power outage.		
Zero feed-in	VDE FNN-certified fulfilment of grid requirements for not feeding electricity into the utility grid.		
Load control	Consumption optimisation via active connection/disconnection of consumers depending on the energy generated.		
Generation control	Consumption optimisation via active connection/disconnection of generators depending on the ener- gy generated in grid operation.		
Charging station control ¹	Smart control of a single charge (set) point and central controls via the TESVOLT Energy Manager.		

* Our current terms of use apply.

¹ With more than one charging station, additional costs are incurred for the project planning

PRO FUNCTIONS – USE FUNCTIONS FOR A FEE**

	Applications	Project-based only (additional project costs)	
Dynamic peak shaving	A smart way of reducing consumption peaks at 15-minute intervals and making full use of storage systems.		
Power quality	A battery inverter with a power quality function balances fluctuations in the mains voltage, thus ensuring that facilities have consistently high mains quality and therefore operate safely.]	
Multi-use	Concurrent use of two applications (SCO & PS, SCO & ToU, PS & ToU)		
Charging station control ¹	Smart control of multiple charge (set) points and central controls via the TESVOLT Energy Manager.	For more than one	
Forecast-based charging	Depending on the weather forecast, curtailment losses from photovoltaic installations are avoided and self-consumption is optimised.		
Semi-off-grid operation	The consumers are supplied exclusively from the utility grid or entirely from their own storage sys- tems and generators.	Х	
Time of Use	Time-dependent use of energy features and services.		

** Requires fee-based subscription according to the current price list. Our current terms of use apply.

¹ With more than one charging station, additional costs are incurred for the project planning



BATTERY MODULE

Every battery module has its own Active Battery Optimizer (ABO) that can be separated from the module in a few easy steps, for example, for servicing.



SAMSUNG SDI CELLS

Prismatic cells from Samsung SDI are extremely safe. For example, the NSD (Nail Safety Device) ensures that the cell will not catch fire even when penetrated with a metal nail.





TESVOLT PCS BENEFITS

- Black-start capable: The battery inverter can be operated off-grid or supply back-up power in the event of power outage.
- Active filter: Stabilise your voltage and frequency while reducing load imbalance, reactive power and harmonics in your local utility grid.
- Modular principle: The TESVOLT PCS consists of up to four IPU inverter modules (of 85 kW each, can be upgraded at any time).
- **Control speed:** Response time to power requirements in the network in milliseconds.
- Maximum power density: Potential for up to 340 kW with a footprint of just 0.54 m².

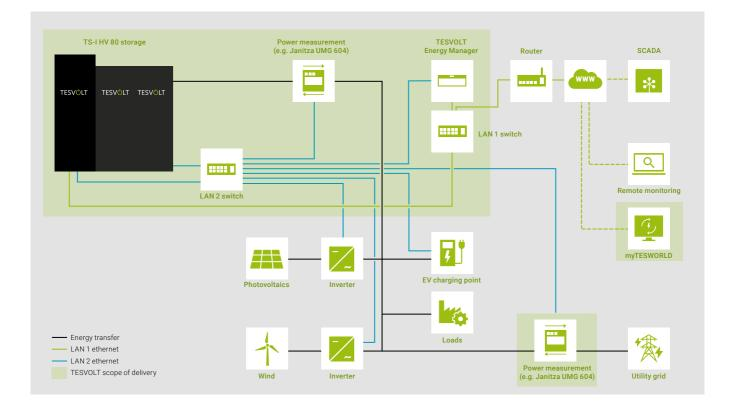
TESVOLT ENERGY MANAGER BENEFITS

- Universal applications: Off-grid, back-up power, peak shaving, self-consumption optimisation, multi-use, power quality, time of use, forecast-based battery charging, load control, generation control, ancillary services (e.g. PBP)
- Multi-use applications: Combine various applications such as self-consumption optimisation, peak shaving, time of use, back-up power, etc.
- myTESWORLD: Manage and control the function and savings of your battery storage system/inverter at any time.
- **Permanently flexible:** Add new functions whenever you want.

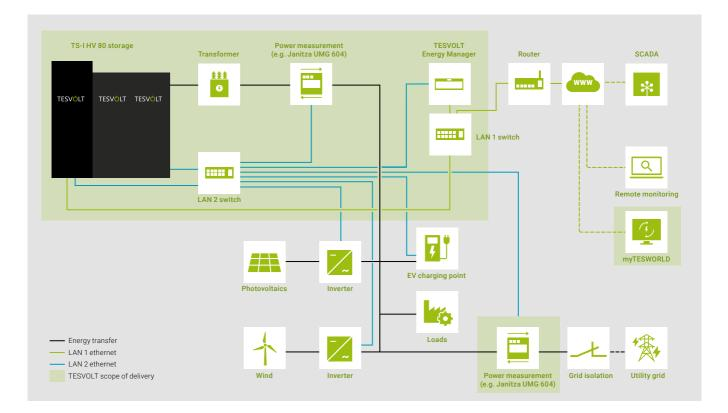


TESVOLT PCS with four inverter modules (IPUs)

SYSTEM STRUCTURE ON-GRID



SYSTEM STRUCTURE BACK-UP/ OFF-GRID



TECHNICAL SPECIFICATIONS TESVOLT TS-I HV 80

Energy for each TS-I HV 80 battery s	system (16 battery modules)	76 kWh		
C-rate		10		
Cells		Lithium NMC prismatic (Samsung SDI)		
Max. charging, discharging current		94 A		
Cell balancing		Active Battery Optimizer		
Cycles @ 100% DoD 70% EoL 23°C	+/ -5°C 1C/1C	6000		
Cycles @ 100% DoD 70% EoL 23°C +/ -5°C 0.5C/0.5C		8000		
Efficiency (battery)		up to 98 %		
Self consumption (standby)		5 W (without battery inverter)		
Operating voltage		761 to 930 V DC		
Operating temperature		-10 to 50 °C		
Humidity		0 to 85 % (non-condensing)		
Altitude of installation site		< 2000 m above sea level		
Dimensions (H x W x D)		1900 x 1200 x 600 mm		
Certificates/standards	Cells	IEC 62619, UL 1642, UN 38.3		
	Product	CE, UN 38.3, IEC 62619, IEC 61000-6-2/4/7, BattG 2006/66/EC		
Warranty		10-year performance guarantee, 5-year system guarantee		
Recycling		TESVOLT offers free return of batteries from Germany		
Total weight	(16 battery modules, 2 racks)	791 kg		
	Weight per battery module rack	34 kg 120 kg		
Protection class		IP 20		
Battery specification as per DIN EN 62620:2015		IMP47/175/127/[14S]E/-20+60/90		

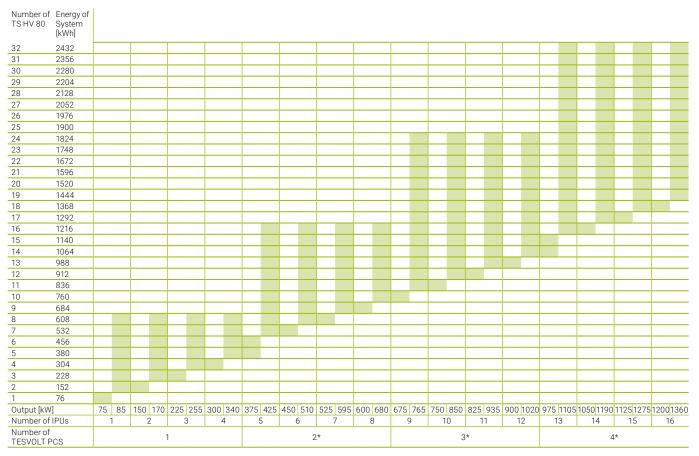
TECHNICAL SPECIFICATIONS TESVOLT PCS

	1 independent power unit (IPU)	2 IPUs	3 IPUs	4 IPUs		
Rated effective power	75 kW / 85 kW*	150 kW / 170 kW*	225 kW / 255 kW*	300 kW / 340 kW*		
Rated apparent power	75 kVA / 87 kVA*	150 kVA / 173 kVA*	225 kVA / 260 kVA*	300 kVA / 346 kVA		
Rated AC current	125 A	250 A	375 A	500 A		
Rated DC current	140 A	280 A	420 A	560 A		
DC short-circuit current (< 1 s)	238 A	476 A	714 A	952 A		
Operating voltage AC	400/480 V +/-10 %					
Grid frequency	50/60 Hz					
DC voltage range	680 to 1200 V DC					
Dimensions (H x W x D)	2200 x 820 x 660 mm					
Max. efficiency	97.8 %					
Operating temperature	0 to 40 °C					
Weight	approx. 390 kg	approx. 530 kg	approx. 670 kg	approx. 820 kg		
Protection class	IP 20					
Communication	Modbus TCP/IP					
Topology	transformerless					
Certificates/standards	CE, EN 50178, EN 61439-1/2, EN 61000-6-2/4, EN 55011					
Noise level	Max. 83 dB(A)					

* Maximum power limit of inverter. The power depends on the connected battery configuration. Please refer to the system configuration table for the output variants by number of connected batteries.

SYSTEM CONFIGURATIONS

This table displays the possible output depending on the energy and the number of battery inverters and modules.



* From eight TS HV 80 per TESVOLT PCS, an external DC combiner is required. This is not part of TESVOLT's scope of delivery and is to be configured on a project-specific basis.

ABOUT TESVOLT

Daniel Hannemann and Simon Schandert established TESVOLT in the summer of 2014 with a vision – to bring affordable, clean energy to every corner of the world. Their aim was to develop and manufacture battery systems that store power from renewable energy sources as efficiently as possible. Given that the biggest energy consumers in many countries are trade and industry, the company focused on storage systems with a large capacity from the very beginning. Today, TESVOLT produces its solutions for commercial storage systems in series and supplies them all around the world.

Your cert	tified TESVC	DLT specialis	st partner		

